




### **TNReady Score Reports**

These score reports detail your child's performance on TNReady and provide you with some information on what to do next. Please look through this brochure to learn more and see how you can engage to further support your student.

# What do these scores tell me?

In Tennessee, we have set a high bar for our students that is based on the expectation Tennessee educators have set for what students should know and be able to do each year.

These results will help us understand better how to support students' growth toward readiness for opportunities for academic growth. In the long-term, we have feedback to help students get and stay on track earlier, years before they take a college admissions test or apply for a job.



### This is a big-picture feedback tool

State tests are just one measure of a child's readiness, but they give us unique feedback. This is a chance for educators, families, and students to talk about how to support our students' growth toward their goals, make sure they are ready for each step of the way, and take early action to help them get back on track. TNReady provides a moment to step back and see how your student is meeting the academic expectations for their grade level, as well as see how they are doing compared to their peers across the state who took the same test.

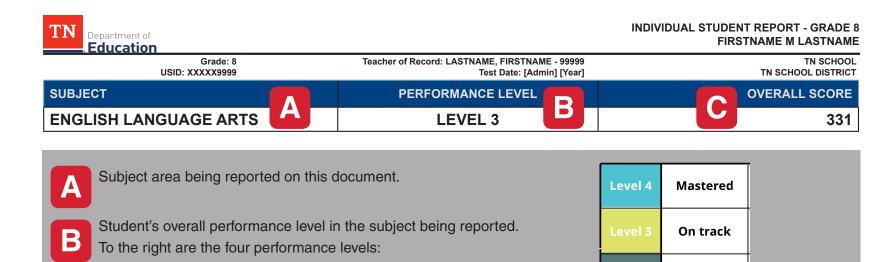


### Students are learning and growing

Tennessee has been transitioning to higher academic expectations, and TNReady is the way we see how students are meeting those expectations. Test scores dip when we set a higher bar. This does not mean your child is learning less or that our teachers are not working hard every day; it means we have a fuller picture about how our students are progressing based on expectations set for students as they move from one grade to the next. Reassure your students that they are capable of doing the hard work needed to succeed and that our teachers are there to help. Over the next few years, as our students gain the skills and knowledge to meet those expectations, performance on TNReady will also improve.

## We are continuing to make progress

Tennessee is still one of the fastest improving states in the country. This year, a national education study ranked Tennessee as No. 1 in closing the "honesty gap"—or the gap between Tennessee's performance on our state test and the National Assessment of Educational Progress (NAEP), which is seen as a key benchmark for college and career readiness. The study also highlighted that Tennessee is the top example of a state that is both raising standards—in fact, they said our academic expectations deserve an "A"—and seeing improvements in students' performance. We are incredibly proud of the hard work of our teachers and students, and we are committed to supporting them as we move forward.





Student's overall scale score\* on the test for this subject area.

\*A scale score is a conversion of a student's raw score (number correct out of total questions) on a test to a common scale that allows for a numerical

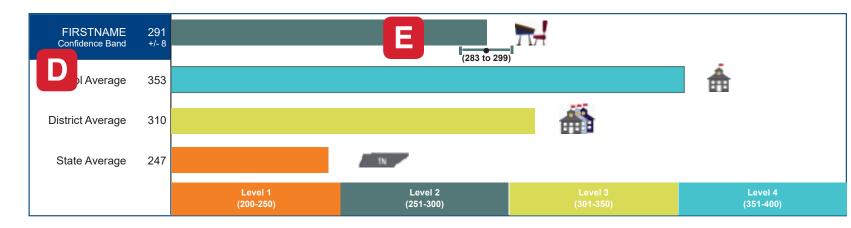
comparison between students. Because there are multiple forms of each test administered, a scale score allows us to make apples to apples comparisons between students and from year to year. For additional information, see the link in the "Additional Resources" section on our website at: http://familyreport.tnedu.gov

Level 2

Level 1

Approaching

Below



This section shows your student's score in comparison to the average student score in your student's school, district, and state for this particular subject area. Use this information to better understand how your student's performance compares with the performance of other students on this test.

The probable range in the student's overall score on this test is plus or minus a set number of points. This is the amount of change that would be expected in your child's score if he/she were to take the test many times. Small differences in scores should not be over-interpreted.

FIRSTNAME scores within the Level 3 range on the Grade 8 English Language Arts exam. This student may need assistance to be on track for postsecondary and career readiness.

Performance Level Comparison

Generally, students who score at this level demonstrate they have a comprehensive understanding of the literacy concepts and tical skills expected of middle school students.

				scori			
F					School	District	State
L	evel 4	Mastered Grade Level	Performance at this level demonstrates that the student has an extensive under- standing and an expert ability to apply the Grade 8 English Language Arts knowledge and skills as defined by the Tennessee academic standards.	Level 4	6%	10%	9%
L	evel 3	On track Grade Level	Performance at this level demonstrates that the student has a comprehensive understanding and a thorough ability to apply the Grade 8 English Language Arts knowledge and skills as defined by the Tennessee academic standards.	Level 3	24%	32%	27%
L	evel 2	Yel 2Approaching Grade LevelPerformance at this level demonstrates that the student is approaching understanding and has a partial ability to apply the Grade 8 English Language Arts knowledge and skills as defined by the Tennessee academic standards.		Level 2	45%	40%	44%
L	evel 1	Below Grade Level	Performance at this level demonstrates that the student has a minimal understanding and a nominal ability to apply the Grade 8 English Language Arts knowledge and skills as defined by the Tennessee academic standards.	Level 1	24%	18%	20%

Performance levels describe how well a student has met the expectations of the content area based on Tennessee Academic Standards. Performance levels align to scale score cuts established by Tennessee educators. Level 3 indicates that your student is on track, and Level 4 indicates that your student has mastered the content standards and is fully prepared for the next course. Levels 1 and 2 indicate that your student is not on track for meeting the content area expectations and needs additional support in order to prepare for their next course.

This area shows the percentage of students who scored at each performance level at the school, district, and C state levels. Use these percentages to see how your student's performance level compares with other students taking this test.

Sub-score Rating indicates how a student performed in each Sub-score Category compared to students who are on track. Sub-scores are used to identify potential Strengths and Areas for Improvement. This is different from the student's overall Performance Level, which measures how the student performed compared to the criterion standards set by teachers and other educators in Tennessee.

Students demonstrate understanding by	Sre Rating	Points Possible	tuden Points Earned	
reading and analyzing fiction, drama, and poetry.	Lower 🛡	99	99	
reading and analyzing informational text.	Similar 🖚	99	99	
using precise language and making effective choices for meaning or style.	Higher 🕇	99	99	
using relevant evidence from the text to thoroughly develop a topic.	Higher 🕇	99	99	
effectively organizing writing for clarity.	Similar ⇔	99	99	
correctly using the rules of standard English.	Higher 🕇	99	99	
FIRSTNAME's Total ENGLISH LANGUAGE ARTS Raw Score = 99/99 99				
	reading and analyzing fiction, drama, and poetry.         reading and analyzing informational text.         using precise language and making effective choices for meaning or style.         using relevant evidence from the text to thoroughly develop a topic.         effectively organizing writing for clarity.         correctly using the rules of standard English.	Rating         reading and analyzing fiction, drama, and poetry.       Lower ↓         reading and analyzing informational text.       Similar ↔         using precise language and making effective choices for meaning or style.       Higher ↑         using relevant evidence from the text to thoroughly develop a topic.       Higher ↑         effectively organizing writing for clarity.       Similar ↔         correctly using the rules of standard English.       Higher ↑	Students demonstrate understanding by       Rating       Possible         reading and analyzing fiction, drama, and poetry.       Lower ↓       99         reading and analyzing informational text.       Similar ↔       99         using precise language and making effective choices for meaning or style.       Higher ↑       99         using relevant evidence from the text to thoroughly develop a topic.       Higher ↑       99         effectively organizing writing for clarity.       Similar ↔       99         correctly using the rules of standard English.       Higher ↑       99	

Lower: earned fewer points than the average student who met the minimum on-track score

Similar: earned points comparable to the average student who met the minimum on track score.

- Higher: earned more points than the average student who met the minimum on track score.



The first column of this chart displays the Sub-score Categories that were measured on this test.

These statements provide an explanation of the knowledge needed to demonstrate understanding of each Sub-score Category.



These columns show the number of points possible and the points your student earned for each Sub-score Category.

This displays the total points your student earned compared to the total points possible.

For each Sub-score Category, the Sub-score Rating is determined by comparing each student's points earned to the benchmark score. The benchmark score is based on the *average* Points Earned for students who met the minimum score necessary to be considered *on track* (Level 3). These arrows provide a comparison of your student's performance to students who met the minimum score across Tennessee.

See the legend at the bottom to better understand what each arrow graphic means. *The Guide to Test Interpretation* at https://www.tn.gov/education/assessment/tnready.html provides additional information about the Sub-score Rating.

	STRENGTHS	AREAS OF IMPROVEMENT	NEXT STEPS
	FIRSTNAME may have a strong understanding in these areas:	FIRSTNAME may need to improve skills in these areas:	Consider the following to increase FIRSTNAME's performance:
VI	<ul> <li>Using precise language and effective style</li> <li>Using effective organizational techniques</li> <li>Including an effective introduction and conclusion</li> <li>Composing a piece of writing with only minor errors</li> <li>Editing text for correct grammar, capitalization, punctuation, and spelling</li> </ul>	Determining the theme or central idea of a fic- tional text	Continue to read high-quality texts in the 6-8 grade band

The **Family Report Guide at http://familyreport.tnedu.gov/** provides more detailed information to help you interpret this report. If you have further questions, please contact FIRSTNAME's teacher or principal in TN School District at (800) 123-4567.





This chart shows the academic areas where your student has demonstrated a strong understanding and where your student needs improvement in the content standards. The right-hand column provides some possible next steps to help your student improve.

#### TN Department of Education

Families,

We are glad to be able to share the results from the spring 2018 TNReady assessments with you.

State tests like TNReady are important because they are the best way to know how all Tennessee students are doing using the same yard stick. TNReady is our current TCAP assessment, and unlike the old TCAP, our test now has a variety of different types of questions, and it looks for students' critical thinking, problem solving, and writing skills, which we know are important for students to be successful long-term. Tennessee teachers help us develop the TNReady test, and the questions are based on what students are expected to know and be able to do, which are the academic expectations Tennessee teachers set for our state. We have raised these expectations over the past few years, and you may see some lower scores than you would normally expect while our schools adjust.

These score reports with your child's results from TNReady give you a big-picture view of your student's academic performance, and you should use these alongside other feedback from your child's teacher. They help you see how your child is progressing compared to their peers across Tennessee, and they can help you know if they are ready for the next step, as well as what we can do together to better support their success.

When a student takes TNReady, we want that to be a moment where they can show us what they know, without interruptions. We did not meet anyone's expectations for a smooth administration of TNReady this year, particularly if your student took our exam online, and we want to apologize. We are committed to improving, and we are already starting to make some changes that will help. To learn more, please visit our website at TNReady.gov.

We are proud of our students, and we greatly appreciate the time and energy our educators spent to ensure that students were ready for this moment. We believe that every child is incredibly capable, and we are looking forward to another year of learning ahead.

Thank you for continuing to help your student to be the very best they can be.

Best,

Caudice Mi Queen

Dr. Candice McQueen Tennessee Commissioner of Education

#### **Ask Questions**

Ask questions, like "Where is my child academically strong, or in need of improvement? Does my child match what the score report indicates? Have you seen progress in the areas that are identified on this report?"

#### Talk with a Teacher

Take the score report into the next parent-teacher conference with your child's teacher—and if possible, meet with both his or her teacher from last year and from this year. State tests are just one indicator of progress, so see how this feedback compares to what your child's teachers have seen in the classroom.



#### Remind Your Child of the Bigger Picture

Talk about the results with your son or daughter. Assure them that these test scores are only one measure and not the whole picture. Make sure your child understands that the bar was higher this year because the expectations are more rigorous, and these results are intended to give their teachers and families better information about where they are for the purpose of helping them reach that higher goal.



#### Get Ideas

See if your child's teacher has ideas about how you can use these results to support your child at home. Is there a specific program, online resources, or regular routine you could develop with your child to strengthen areas where he or she needs to improve? Are there classroom activities or exercises that your child finds particularly engaging?

#### Help Them Do Their Best

Encourage your child to go above and beyond. Ask your child's teacher for ideas about how to appropriately challenge him or her to continue pushing, even in areas where your child exceeds expectations.



